

Client	Quantity
Project	Position

Modi Up Blast Chiller

Model: W10UE Cod: W21103000011



Technical data

T	4 cm thickness
Тор:	
Gross capacity:	367 lt
Temperature range:	-40°+10°C
Ventilation range:	25% - 100%
Humidifier:	Not available
Refrigerant unit:	Plug-in
Yield +90/+3:	50 Kg
Yield +90/-18:	45 Kg
Climate class:	5
Cooling gas:	R290 (GWP=3)
Refrigerant Charge:	150g
Defrost:	Hot gas
Valve:	Electronic expansion valve
Dimensions:	780×800×1563 mm
Packing dimensions:	875×915×1826 mm
Net / gross weight:	190 Kg / 200 Kg
Net / gross volume:	/ 367 lt
Voltage:	220-240 V - 50 Hz
Total rate:	3043 W - 14,7 A
Cooling capacity:	5546 W*
*:	Evap10°C Cond. +40°C
Noise:	69,8 dB

Features

Blast chilling, shock freezing, continuous cycle
10 slides EN60x40
4,3" touch screen display with USB port
Cushioned, with anti-odor system
Magnetic, triple chamber and easily replaceable
Needle probe with 1 reading point, quick-release and easily replaceable
60 mm thickness - CFC/HCFC free
Exterior and interior AISI 304 stainless steel.
Rounded for easy cleaning and ensuring maximum hygiene
Stainless steel AISI 304, 2 mm thick
Stainless steel AISI 304, quick release
AISI 304 stainless steel adjustable h 100/150 mm
Wi-Fi remote control system

In order to constantly offer the best possible products we reserve the right to make changes on technical specifications without incurring any obligation for equipment previously or subsequently sold.



Accessories and variants

RAL customisable colouring

Sonda al cuore a 3 punti di lettura

Sonda al cuore riscaldata a 1 punto di lettura

Reverse door opening from standard

Alimentazione frequenza 60Hz

Other special voltage

Lowered foot h 55/70 mm

4 Swivel and brake castors h 128 mm $\,$

Aluminium coated backingan EN60x40 h 20 mm

Stainless steel shelf EN60x40

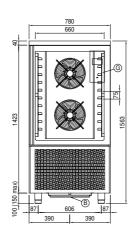
Plastic coated shelf EN60x40

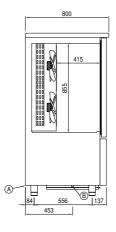
Pair of type L slides 398 mm EN

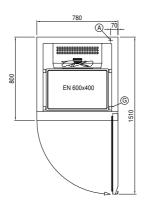
COSMO - wi-fi control

Cosmo is The Nice Kitchen's exclusive Wi-Fi technology that allows MODI blast chillers to be connected, updated and monitored from smartphones. MODI is also a Cosmo hub and allows remote supervision of the Coldline appliances connected to it. From the CosmoApp you can check the operating conditions of each machine and receive alerts in the event of abnormal operation.

Technical draw









A: Power supply cable outlet

B:

Condensation water drain

G:

Racks pitch

In order to constantly offer the best possible products we reserve the right to make changes on technical specifications without incurring any obligation for equipment previouly or subsequently sold.