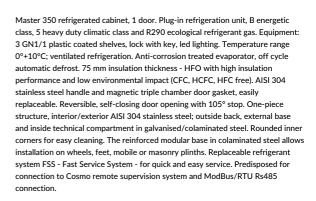
# coldline

Client	Quantity
Project	Position

### Master 350 cabinet

Model: A30/1N

Cod: A14030100101



### **Technical data**

Gross capacity:	334 lt
Temperature range:	0°+10°C
Refrigerant unit:	Plug-in
Energetic class:	В
Energy efficiency index:	32,5
Annual consumption:	318 kW/h annum
24h consumption:	0,870 kW/h/24h
Climate class:	5
Cooling gas:	R290 (GWP=3)
Refrigerant Charge:	75g
Defrost:	Off cycle automatic
Valve:	Supplied standard with solenoid
Dimensions:	535×715×2085 mm
Packing dimensions:	835×830×2144 mm
Net / gross weight:	110 Kg / 130 Kg
Net / gross volume:	225 lt / 334 lt
Voltage:	220-240 V - 50 Hz
Total rate:	260W - 1,2A
Cooling capacity:	406 W*
*:	Evap10°C Cond. +55°C

#### Features

Standard equipment:	3 slides for GN1/1 shelves, 3 plastic coated GN1/1 shelves, lock with key, LED lighting
Control:	Electronic, display flush with the panel
Doors:	1 door, self-closing with a 105 $^{\circ}$ stop, right hinged
Door gasket:	Magnetic, triple chamber and easily replaceable
Insulation:	75 mm thickness - CFC/HCFC free
Exterior/interior finishing:	Exterior and interior AISI 304 stainless steel. Back, base and internal technical compartment in galvanized/colaminated steel.
Inner corners:	Rounded for easy cleaning and ensuring maximum hygiene
Handle:	Stainless steel AISI 304, 2 mm thick
Racks and slides:	Stainless steel AISI 304
Feets:	AISI 304 stainless steel adjustable h 100/150 mm
Cosmo:	Predisposed for Cosmo Hub connection

In order to constantly offer the best possible products we reserve the right to make changes on technical specifications without incurring any obligation for equipment previosly or subsequently sold.

# coldline

## Accessories and variants

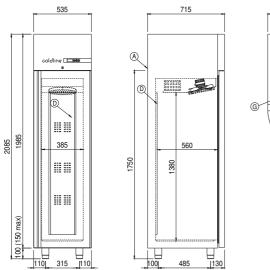
Special rack kit for drawers and shelves	4 Swivel
Alimentazione frequenza 60Hz	Stainless
Other special voltage	Plastic co
Frame for fixed masonry plinth	Pair of ty
RAL customisable colouring	Stainless
Master Marine solutions	Bottles sl
Predisposition for connection to CO2 remote	Serial inte
control unit	Cosmo ca
Foot pedal kit	

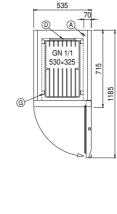
### **Technical draw**

4 Swivel and brake castors h 128 mm
Stainless steel shelf GN1/1
Plastic coated shelf GN1/1
Pair of type C slides 505 mm
Stainless steel drawer, h 150 mm 350
Bottles shelf, stainless steel coating for shelf 350
Serial interface, RS485 cable
Cosmo cable connection kit

### COSMO - wi-fi control

Cosmo is The Nice Kitchen's exclusive Wi-Fi technology that allows Coldline, Modular and Nevo appliances to be connected and monitored from a smartphone. The cabinet, connected with Cosmo kit via cable to a Cosmo hub (MODI, VISION, THAW.PRO, LEVTRONIC, QUBI) or with Cosmo Wi-Fi kit, can be monitored by the CosmoApp and receive alerts in case of abnormal operation.







A: Power supply cable outlet

D:

Airflow conveyor

G: Racks pitch

In order to constantly offer the best possible products we reserve the right to make changes on technical specifications without incurring any obligation for equipment previosly or subsequently sold.